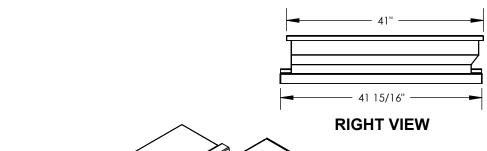
FEATURES:

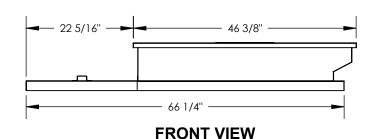
- Gasketing package provided. Insulation: 1"-1.5 lb. Density.
- Estimated Weight: 105 Lbs.
 All Galvanized Welded Construction.

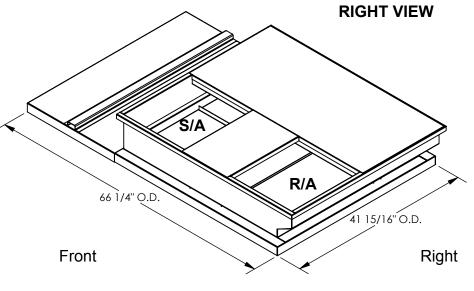
CURB ADAPTER

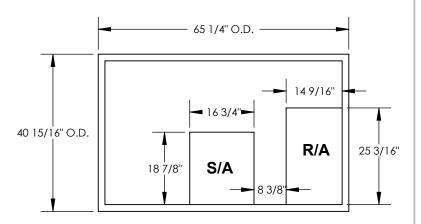
EXISTING TRANE: 3-5 TON PRECEDENT UNITS "A" AND "B" CABINETS

> FOR YORK UNITS: P**4B ALL MODELS









Note: Curb dimensions and Return/ Supply openings must be verified prior to ordering due to the variance in Trane curbs from the Factory. ProVent cannot be responsible for fitment issues.

ISOMETRIC VIEW

EXISTING CURB



3847 WABASH DRIVE MIRA LOMA, CA 91725

PHONE (951) 685-1101 FAX (619) 872-9799

| SUBMITED TO: | FORM NO: | PART NUMBER: CA-LXL-TRN08 | |
|-------------------------|-----------------------|------------------------------|------------------|
| B NAME: QUIPMENT: DTES: | DATE: 1/5/2018 | REV: | DRAWN BY: ALL |