For wood, concrete and steel attachment see Roof Anchorage Detail, Form No. CB-62.

Welded Isolation springs housingare standard. For bolted spring housing, neoprene pads and spring cups see Weldment and Bolting Detail, Form No. CB-61

STRUCTURALLY CALCULATED VIBRATION ISOLATION ROOF CURB FOR DIRECT FIT (SUN CORE) SMALL CABINET UNITS

PROVENT P/N В Α WEIGHT CBISCPRS18** 18" 305 Lbs. CBISCPRS21** 11" 21" 320 Lbs. CBISCPRS24** 14" 24" 335 Lbs.

EST.

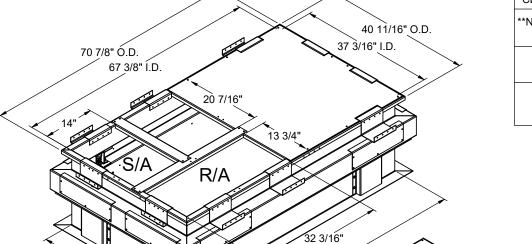
ZX 04-07: XX A7. ZX A7. ZY. ZQ. XY. XQ. ZL 04-06

FEATURES

- Roof curbs sides and ends are 14 ga.
- Fully welded construction.
- Gasketing package provided.
- Heat treated wood nailer provided.
- insulated deck pans provided.
- Pitched curbs and taller curbs are available.
- CalDyn OSHPd pre-approved seismic restraints. (OPM-0401-13), (CQA).

NOTES

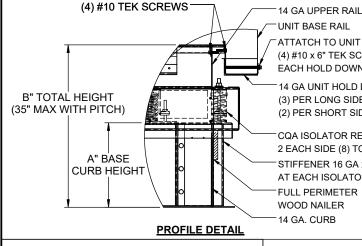
- Attach ductwork to roof curb. Flanges of duct rest on top of the curb, Support ductwork below the curb.
- Thru the curb utillities are available. Contact you York distributor or Provent directly.



**Note: Spring configuration must be added to part number at time of order

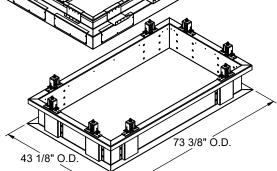
Weight of upper portion supported by spring isolators= 188 Lbs.

Meets seismic requirements for the following codes: CBC 2022 IBC 2021



UNIT BASE RAIL ATTATCH TO UNIT WITH (4) #10 x 6" TEK SCREWS EACH HOLD DOWN 14 GA UNIT HOLD DOWN (3) PER LONG SIDE (2) PER SHORT SIDE CQA ISOLATOR RESTRAINTS 2 EACH SIDE (8) TOTAL STIFFENER 16 GA x 7" x 1 1/2" AT EACH ISOLATOR FULL PERIMETER WOOD NAILER 14 GA, CURB

37 1/8" I.D





ProVent

3847 WABASH DRIVE MIRA LOMA, CA 91752

PHONE (951) 685-1101 FAX (619) 872-9799

SUBMITED TO: ____ COMPANY: -JOB NAME: _ EQUIPMENT: NOTES:

67 3/8" Í.D.

FORM NO: PART NUMBER: CBISC-05

DATE: REV: 7/28/2023 4

DRAWN BY:

JG