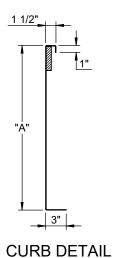
FEATURES

- Roof curb sides and ends are 14 Ga. galvanized steel.
- Gasketing package provided.
- Heat treated wood nailer provided.
- Insulated sloped deck pans provided.
- Pitched curbs and taller curbs are available.

Notes

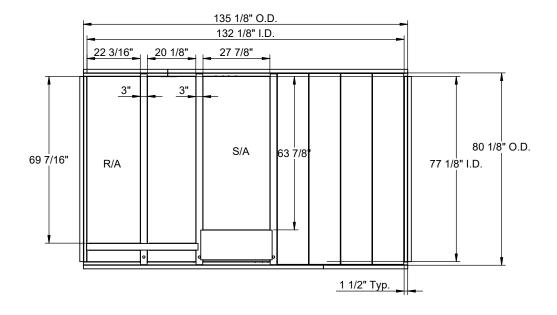
Attached ductwork to roof curb. Flanges of duct rest on top of curb. Support ductwork below the curb.

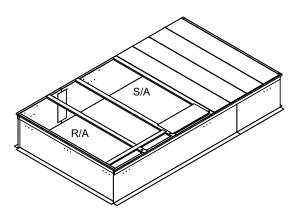


WELDED ROOF CURBS FOR SUNCHOICE UNITS

AV20-25, AD20-25, AE13-15, AW13-15, AH18-20, AL18-20, HV15-20

Α	EST. WEIGHT
11"	268
14"	303
18"	343
24"	397
	11" 14" 18"





Provent 3847 WABASH DRIVE MIRA LOMA, CA 91725

PHONE (951) 685-1101 FAX (619) 872-9799

SUBMITED TO:	
COMPANY:	
002	
EQUIPMENT:	
NOTES:	

FORM NO: PART NUMBER: CBWCSAV2025

 DATE:
 REV:
 DRAWN BY:

 7/28/2023
 FMM