For wood, concrete and steel attachments see Roof Anchorage Detail, Form Nos. CB-60.

STRUCTURALLY CALCULATED WELDED ROOF CURBS FOR YORK UNITS

50"

(2) EACH LONG SIDE

EST. WEIGHT PROVENT P/N A CBWCPRL08 8" 168 Lbs. CBWCPRL11 11" 182 Lbs. **CBWCPRI 14** 14 197 I bs

24"

Meets seismic requirements for the following codes: CBC 2019 IBC 2018

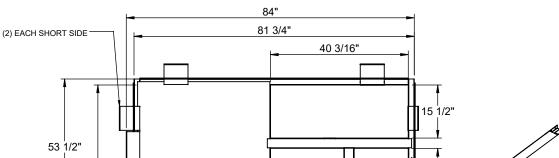
245 Lbs.

FEATURES

- Roof curb sides and ends are 16 Ga. galvanized steel.
- Gasketing package provided.
- Heat treated wood nailer provided.
- Insulated deck pans provided.
- Pitched curbs and taller curbs are available.

Notes

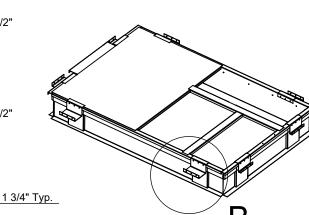
- Attached ductwork to roof curb. Flanges of duct rest on top of curb. Support ductwork below the curb.
- Through the curbs utilities are available. Contact your York distributor or ProVent directly.



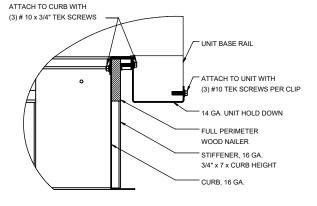
78 1/4"

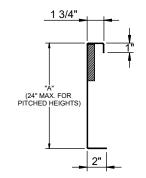
ZX, 08-14; XX 08-12; XYA7, ZYA7

ZY 07-12; XY 07- 09; ZL 08-14

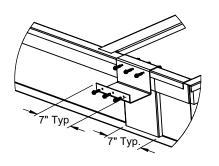


CBWCPRL24





7" Typ.



31 1/2"



HOLD DOWN DETAIL

CURB DETAIL

DETAIL B



3847 WABASH DRIVE MIRA LOMA, CA 91725

PHONE (951) 685-1101 FAX (619) 872-9799

SUBMITED TO:	
COMPANY:	
JOB NAME:	H
EQUIPMENT:	
NOTES:	

15 13/16"

FORM NO: CBWC-301

CBWCPRL SERIES DATE: REV: 10/7/2021

9

DRAWN BY: ALL