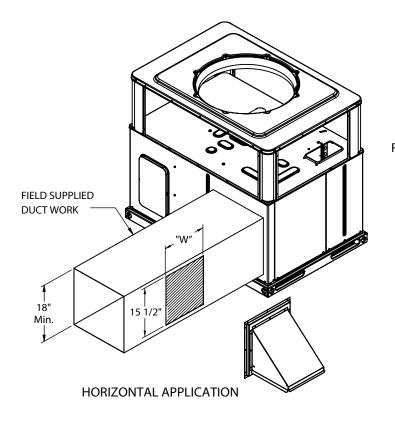


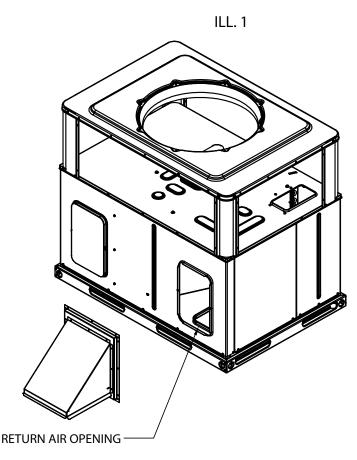
INSTALLATION INSTRUCTIONS 0-25% Outside Air Package for LX Series Units Gravity Backdraft Blade OALXL35 & OALXS35

Instructions

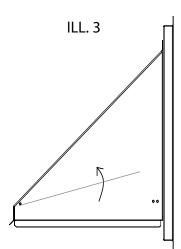
- 1. Unpack hood and panel. Hood is preattached to panel ready to install.
- 2. Remove horizontal return duct cover panel from unit.
- 3. Install new panel with hood using screws from factory provided duct cover panel.

ILL. 2





DOWN DISCHARGE APPLICATION



For Horizontal installation:

When installing the OALXS35, the opening dimensions are 15- $1/2^{\prime\prime}\,x$ 9-1/2" (W).

When Installing the OALXL35, the opening dimensions are 15-1/2" x 13-1/2" (W).