For wood, concrete and steel attachments see Roof Anchorage Detail, Form Nos. CB-60.

STRUCTURALLY CALCULATED KNOCK-DOWN ROOF CURBS FOR YORK UNITS

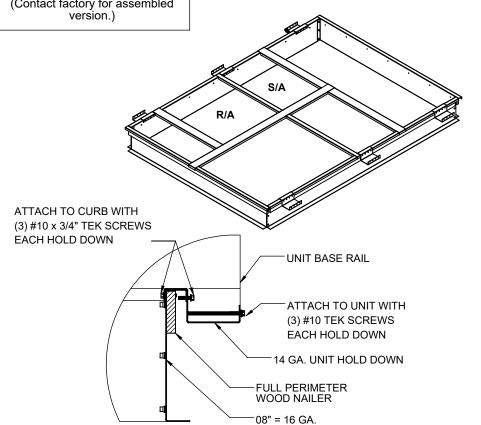
SEISMIC KIT P/N	EST. WEIGHT	Α	PROVENT P/N
KDKITSLU180	115 Lbs.	8"	CBKDSLU18008
NDNI13E0100	129 Lbs.	11"	CBKDSLU18011
Meets seismic requirements for	144 Lbs	14"	CBKDSLU18014

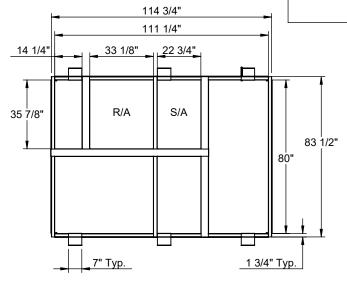
Will conform to seismic code requirements for knock-down or pre-assembled application. (Contact factory for assembled version)

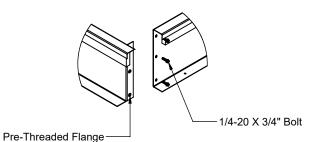
ZF 180

LU18014 14" 144 Lbs

Meets seismic requirements for the following codes:
CBC 2019
IBC 2018









DRAWN BY:

ALL

HOLD DOWN DETAIL

CROSS SECTION DETAIL



3847 WABASH DRIVE MIRA LOMA, CA 91725

11" = 16 GA.

14" = 14 GA.

PHONE (951) 685-1101 FAX (619) 872-9799

SUBMITED TO:	FORM NO:	PART NU	PART NUMBER: KDKITSLU180	
COMPANY:	CBKD-135	KDKITSLU		
JOB NAME:	DATE	DEV.	П	
EQUIPMENT:	DATE: 9/9/2021	REV:	A	
NOTES:	9/9/2021	' '	^	